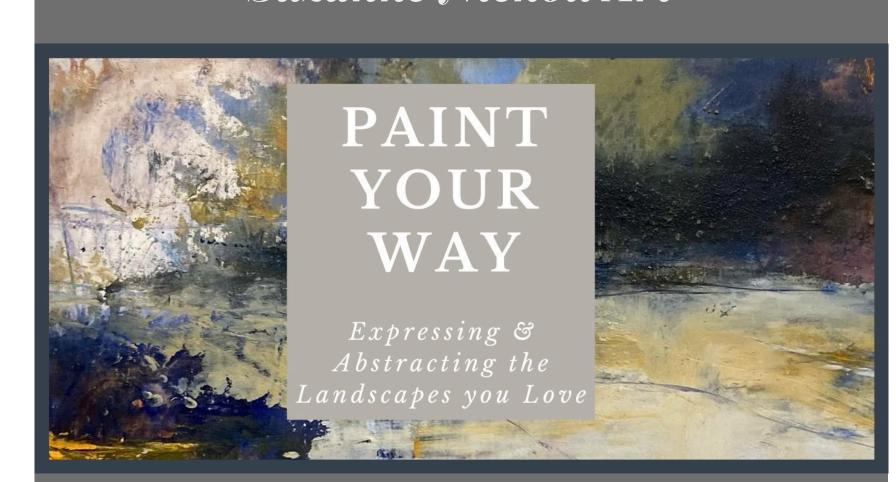
Suzanne Nicholl Art



I don't think I could have had a more enjoyable workshop - CB 22

Workshops Spring 24

Thanks so much for expressing an interest in my 'Paint Your Way' Workshops.

There is a reason I named my workshops 'Paint Your Way'. It's because I want share what I have learned through my passion, and some would say obsession with art, so we can all further develop our own, uniquely creative style.

workshops give you as many tools as possible, for you to create paintings that you love and will proudly hang on your wall. For me, creating expressive landscape paintings involves clear stages of exploration,

It takes time and practice to paint in our 'own way', but it's my intention that my

iteration and editing. Don't get me wrong, it's rarely a direct line from inspiration to completion, the creative path is almost always a winding one!

However the process of abstraction relies as much on the early stages of exploration in for example, mark making, colour mixing and creating texture, as it does on the later stages of layering, composition and finishing.

each other but can also be taken individually.

It is for this reason that I have developed two distinct workshops, which follow on from

Which is the right workshop for you? If you are a newcomer to painting or abstraction, or as an experienced painter you'd like

to 'loosen up', you'll probably get more out of starting with Workshop 1: Exploring Expressive Abstraction - the Early Stages. Here you will gain the foundation elements of expressive abstraction, with the opportunity to explore materials and techniques in a fun and relaxed way. If you have attended a workshop with me previously then you can comfortably progress

on to the more advanced practices in Developing Abstraction - from Sketches to Completion. Or you may choose to repeat Workshop 1 and continue to enjoy the free experimentation

of Exploring Expressive Abstraction. There is always more to discover and I truly believe we can never have enough exploration!

If however you are an established artist, who has not taken Workshop 1, you may wish to dive straight into Workshop 2: Developing Abstraction - from Sketches to Completion. Here we will be working on a series of paintings. Developing each painting through their

various stages, working from sketches and observations of landscapes you will bring with you. You are of course welcome to attend both workshops, either on the same weekend or maybe give yourself practice time in-between!

If you're unsure which workshop is right for you just get in touch and we can chat about what option is best for you.



Workshop 1 - the Foundation

Abstraction - the Early Stages

This workshop covers the foundation stages involved in creating expressive and abstract landscapes.

include how to: • Delve into your inspiring

• Work with acrylics & explore a range of art materials

landscapes and create a

- a straightforward way • Develop expressive mark
- making with a range of tools
- Simplify the concept of composition

• Use effective editing tools

- Move your work forwards
- Workshop 2 Moving your work on **Developing Abstraction - from**

Sketches to Completion In this workshop we build on what we covered in Workshop 1, taking

inspiration from our exploratory sketches, as well as memories of our chosen landscapes. We will be creating a series of 4-6 paintings, using acrylic paint and mixed media. The workshop will include how to:

• Prepare and activate your surface


• Layer mixed

- media, marks, textures and colour to create interest
- to match your intention • Use the process of iteration to develop the series
- Use compositional tools & guides to direct your work
- Professionally finish your work • Identify your next steps

10th February - Workshop 1: Exploring Expressive Abstraction - Full

11th February - Workshop 2: Developing Abstraction - Full Workshop 1: Exploring Expressive Abstraction 2nd March -Workshop 2: Developing Abstraction - Full 3rd March -

If you can, come along 10 mins early to grab a tea or coffee, and get settled in.



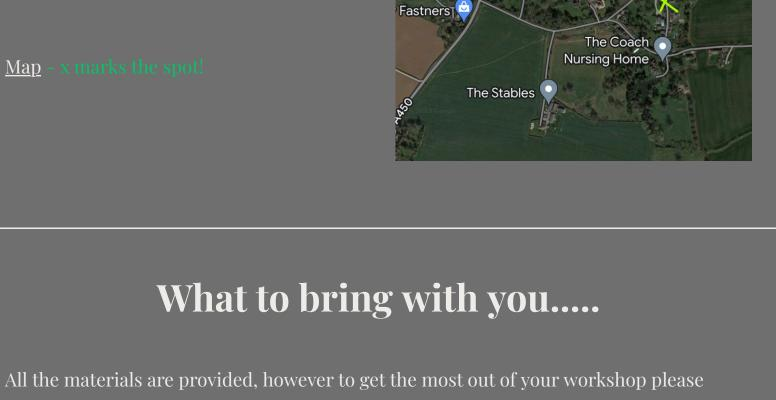
Stourbridge Worcestershire, DY9 oHA Map - x marks the spot!

Broome Village Hall, Broome, Clent,

All the workshops take place in beautiful

bring along the items detailed below.

and inspired by.



Workshop 1: Exploring Expressive Abstraction Please bring along 5-10 images, photocopies or sketches of landscapes you are drawn to

Workshop2: Developing Abstraction Please bring along the work you completed in Workshop 1 and/or any other landscape sketches you've created.

It's best to wear messy clothes and an apron if you wish. Broome is a beautiful little hamlet with no shops and sadly no pub, so don't forget to bring along a packed lunch - there is a fridge available if you need one.

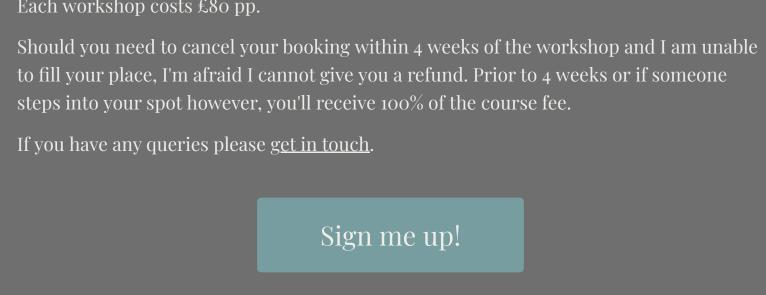
If you've any queries, just let me know!

busy and exciting day!

Booking I intentionally keep the group size small so that everyone has sufficient space and

I'll bring along tea, coffee and something yummy to keep us going through what will be a

stating what workshop and date you'd like to attend. I will then send you the payment details to secure your place.



Sign me up!

time to get the most out of the day.

Last year the workshops booked up

wonderfully quickly so if you would like to

join me, confirm your booking below by

certainly get you seeing the world differently!

Another step to towards becoming looser - AW 23 Super day! Loved the speed of activity and how much has been produced by the end of the day

- LA 23

What previous attendees have to say about my workshops:

I think this will be really useful in getting me started in abstraction. We covered such a lot of *stuff* - MM 23

Look forward to hearing from you



Some Useful Links

Book a studio visit Contact me Instagram My YouTube Channel

suzanne.nicholl@gmail.com

0751 5027944

View Website

United Kingdom

Suzanne Nicholl Art

170 Worcester rd, Hagley

mailer lite

Exploring Expressive

Experimenting with expressive techniques the workshop will

- loose intention for your work • Discover colour in
- Create interesting textures
- - **Dates for Spring 2024**

All workshops run 10.00 - 4.30

Each workshop costs £80 pp.

I hope you'll be able to join me and the other art loving folk, in what will be an inspiring and creative day. It might just kick start your art practice, take you to new creative places and will most

Great to try different techniques and 'free' myself up for future work - NW 23

Get in touch

You received this email because you signed up on our website or made purchase from us. <u>Unsubscribe</u>